

Department for Levelling Up, Housing & Communities





SY ICB analysis of ASC Discharge Fund 2022/23

ICB total spend and then by place/HWBB, showing scheme type and ICB allocation or LA Grant

Jenny Sleight, Better Care Manager, 16th January, 2023







203

Department

of Health &

Social Care

Overall SY ICB ASC Discharge Fund spend by scheme type for 2022/23

Barnsley

10,000

10.000

70,000

739,698

1,367,704

15,000

340,000

Doncaster

39.233

50,000

100,000

53,000

493,000

2.376.000

Rotherham

942,544

27,730

184.500

899,775

423.401

84,187

109.176

101,760

£2,552,402 | £3,111,233 | £2,773,073 | £ 5,575,257 | £ 14,011,965

Sheffield

55,700

480,000

15,000

691,000

12,471 **£**

356.000 **£**

Total

£ 1,379,775

£ 2,799,401

93,430

50,000

15,000

815,176

947,231

589,733

865,886 £ 1,808,430

£

£

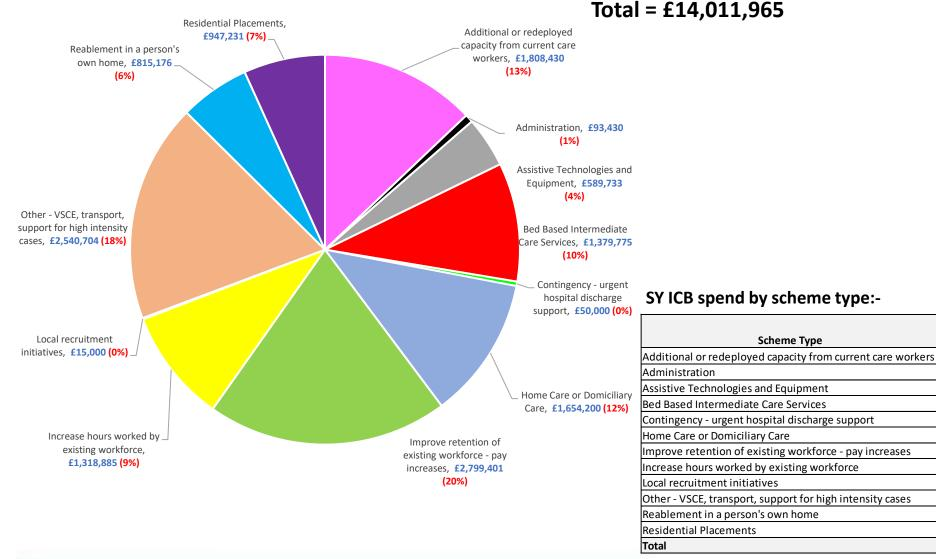
1,484,200 £ 1,654,200

495,000 **£ 1,318,885**

£

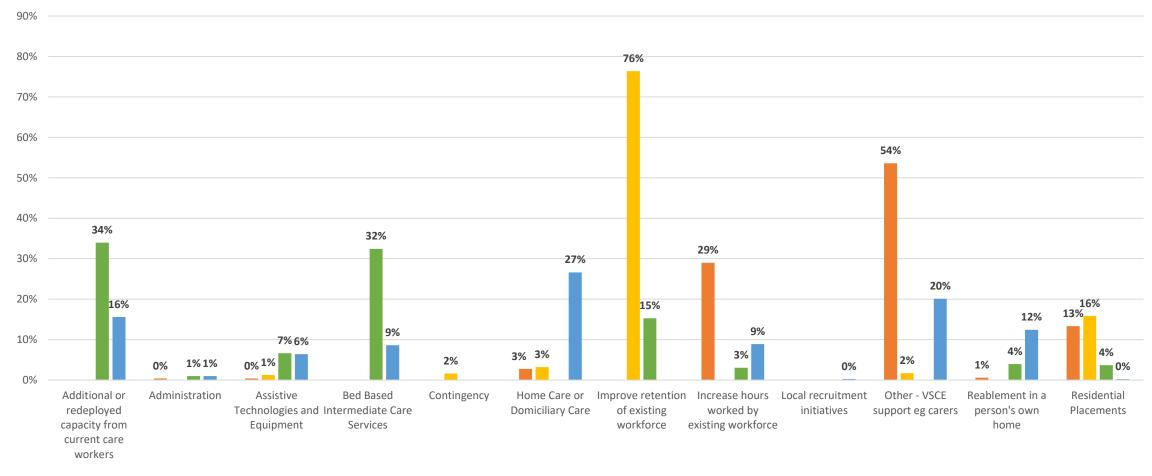
1,120,000 £ 2,540,704

£





Overall SY ICB ASC Discharge Fund spend by place, scheme type and % of allocation for 2022/23Total = £14,011,965

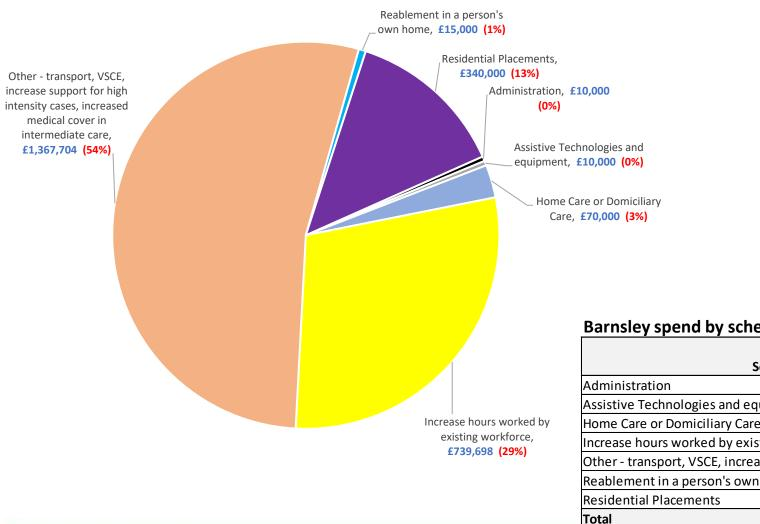


■ Barnsley ■ Doncaster ■ Rotherham ■ Sheffield





Barnsley ASC Discharge Fund spend by scheme type for 2022/23Total = £2,553,402



Barnsley spend by scheme type and ICB allocation or LA Grant :-

ICB			
Allocation	LA Grant		Total
	10,000	£	10,000
	10,000	£	10,000
	70,000	£	70,000
311,235	428,463	£	739,698
1,029,166	338,538	£	1,367,704
	15,000	£	15,000
180,000	160,000	£	340,000
£ 1,520,401	£ 1,032,001	£	2,552,402
	Allocation Allocation 311,235 1,029,166 180,000	AllocationLA Grant10,00010,00010,00070,000311,235428,4631,029,166338,53815,000180,000160,000	Allocation LA Grant 10,000 £ 10,000 £ 10,000 £ 70,000 £ 311,235 428,463 £ 1,029,166 338,538 £ 180,000 160,000 £



203

Department of Health &

Social Care

203

Department for Levelling Up,

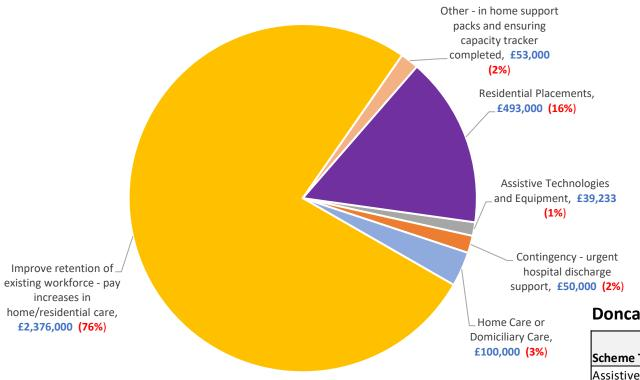
Housing & Communities







Doncaster ASC Discharge Fund spend by scheme type for 2022/23 Total = £3,111,233



Doncaster spend by scheme type and ICB allocation or LA Grant:-

	ICB			
Scheme Type	Allocation	LA Grant		Total
Assistive Technologies and Equipment	39,233		£	39,233
Contingency - urgent hospital discharge support	50,000		£	50,000
Home Care or Domiciliary Care	48,767	51,233	£	100,000
Improve retention of existing workforce - pay increases in home/residential	1,369,000	1,007,000	£	2,376,000
Other - in home support packs and ensuring capacity tracker completed	53,000		£	53,000
Residential Placements	293,000	200,000	£	493,000
Total	£ 1,853,000	£ 1,258,233	£	3,111,233

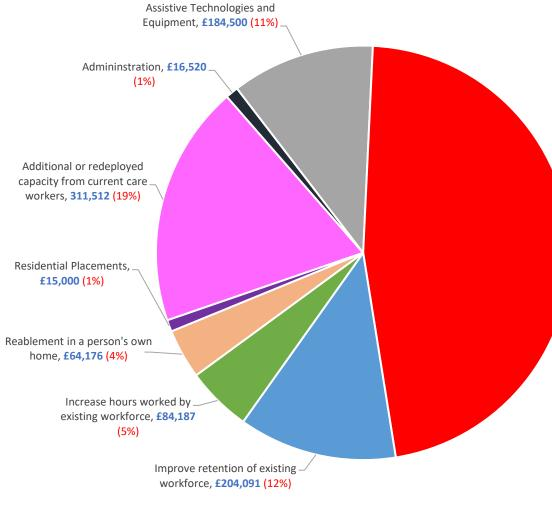








Rotherham ASC Discharge Fund spend by scheme type for 2022/23 Total = £2,773,073



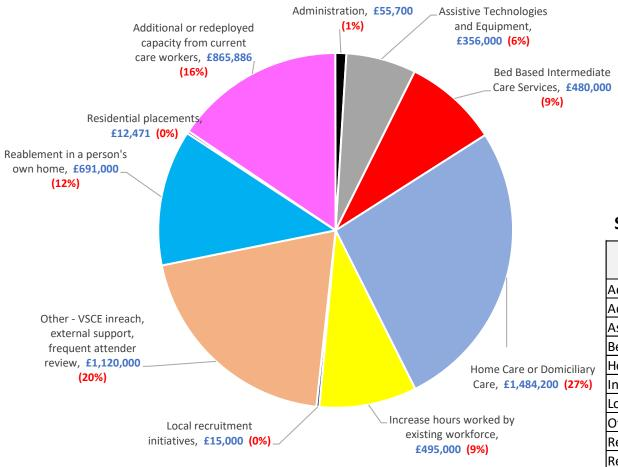
Bed Based Intermediate Care __Services, £772,014 (47%)

Rotherham spend by scheme type and ICB allocation or LA Grant:-

	ICB			
Scheme Type	Allocation	LA Grant		Total
Additional or redeployed capacity from current care workers	311,512	631,032	£	942,544
Admininstration	£16,520	£11,210	£	27,730
Assistive Technologies and Equipment	£184,500		£	184,500
Bed Based Intermediate Care Services	£772,014	£127,761	£	899,775
Improve retention of existing workforce	£204,091	£219,310	£	423,401
Increase hours worked by existing workforce	£84,187		£	84,187
Reablement in a person's own home	£64,176	£45,000	£	109,176
Residential Placements	£15,000	£86,760	£	101,760
Total	£ 1,652,000	£ 1,121,073	£	2,773,073



Sheffield ASC Discharge Fund spend by scheme type for 2022/23 Total = £5,575,257



Sheffield spend by scheme type and ICB allocation or LA Grant:-

	ICB			
Scheme Type	Allocation	LA Grant		Total
Additional or redeployed capacity from current care workers	130,000	735,886	£	865,886
Administration	33,200	22,500	£	55,700
Assistive Technologies and Equipment	300,000	56,000	£	356,000
Bed Based Intermediate Care Services		480,000	£	480,000
Home Care or Domiciliary Care	1,474,200	10,000	£	1,484,200
Increase hours worked by existing workforce	245,000	250,000	£	495,000
Local recruitment initiatives		15,000	£	15,000
Other - VSCE inreach, external support, frequent attender review	835,000	285,000	£	1,120,000
Reablement in a person's own home	291,000	400,000	£	691,000
Residential placements	12,471		£	12,471
Total	£ 3,320,871	£ 2,254,386	£	5,575,257



203

Department of Health &

Social Care

23